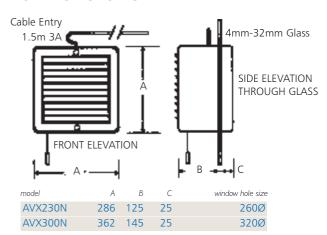
#### features

- up to 1,021m³/hour
- window or wall mounting
- class-leading performance

### dimensions

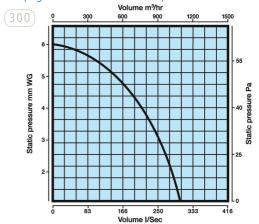


## performance

	m³/hour	airflow litres/sec	noise level dB(A)@ 2m	power W
AVX230N	668	185	53	45
AVX300N	1100	306	60	82

## performance for AVX Window range

See page 46 for AVX230 model performance



### technical data

RATING: 220-240V  $\sim$ AC; IP24;  $\square$   $\triangle$ ; construction: doubleinsulated impact-resistant ABS thermoplastic; MOTOR: 4 pole induction motor with pre-oiled bearings. Thermal overload protection; MAXIMUM OPERATING TEMPERATURE: 40°C.

Double glazing screws for window fans available on request.



key data: AVX300W

Airflow 1100	Power Watts <b>82</b>
litres/sec 306	Noise dB(A) <b>60</b>

# the window range

Standard model with fixed louvres. AVX230WSN

AVX230WPN Pull cord model.

AVX230WMPN Manual Pull cord model, pull cord operates shutters. AVX230WAN Automatic model with thermo-activated shutters.

Standard model with fixed louvres. AVX300WSN

AVX300WPN Pull cord model.

AVX300WMPN Manual Pull cord model, pull cord operates shutters.


AVX300WAN Automatic model.



### accessories

AVA299 300mm Through-Wall Rigid Aluminium Vent Kit 400mm. 230mm Through-Wall Ducting Kit 400mm. AVA301 AVA302 300mm Through-Wall Vent Kit – 400mm long with Grille. AVA351 Remote Timer – Standard fans only. AVA361 Remote Humidistat – Standard fans only. AVA362 Remote PIR – Standard fans only.

See pages 66-72 for the full range of accessories.





3